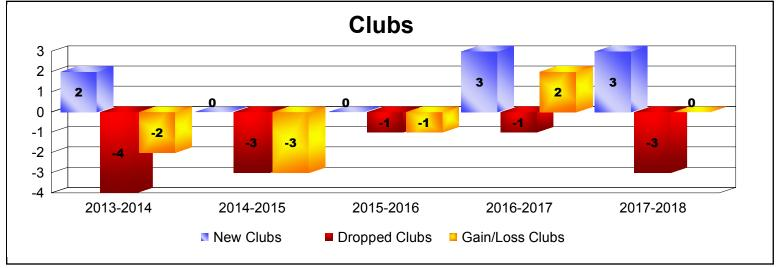
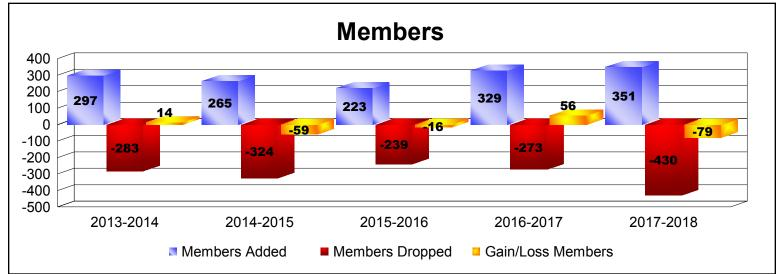
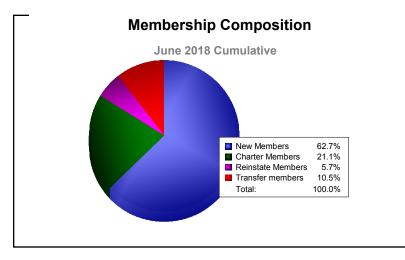
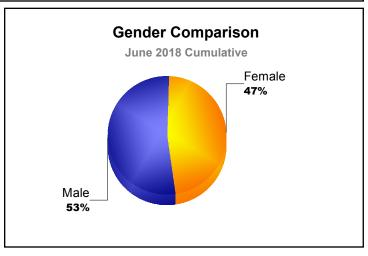
District 35 I As of June 2018 Cumulative

Year	New Clubs	Dropped Clubs	Gain/ Loss Clubs	New Members	Charter Members	Reinstate Members	Transfer Members	Total Member Added	Total Members Dropped	Gain/ Loss Members
2013-2014	2	-4	-2	200	55	16	26	297	-283	14
2014-2015	0	-3	-3	201	3	26	35	265	-324	-59
2015-2016	0	-1	-1	158	8	9	48	223	-239	-16
2016-2017	3	-1	2	166	116	9	38	329	-273	56
2017-2018	3	-3	0	220	74	20	37	351	-430	-79
Average	2	-2	-1	189	51	16	37	293	-310	-17









MBR0065 Page 1 of 1 8/27/2018 9:24:36AM